Who Wrote This Document?

Authorship Attribution by Computer

Charles Nicholas

Department of Computer Science and Electrical Engineering

Revised March 24, 2014



Summary


- Authorship questions are fascinating, but often complicated
- Linguistic or stylistic clues have been used for a long time
- Statistical and computer-based methods are now available
- Many questions remain!

Who cares?

- After all, documents usually list their authors
- But sometimes they don't
- And sometimes they don't tell the whole truth!

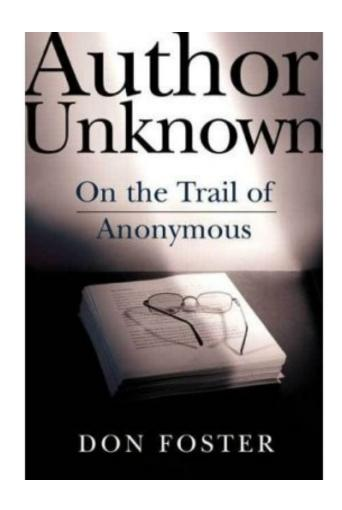
Example:

- The novel "Primary Colors" was in fact written by *Newsweek* columnist Joe Klein
- Professor Don Foster of Vassar College f gured this out, and wrote his own book!



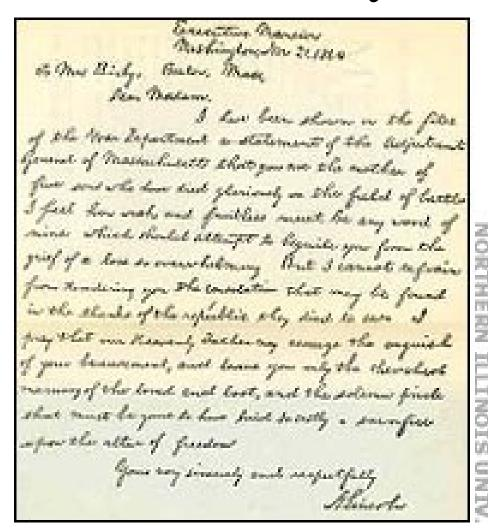
Foster Looks for Clues:

- Words and phrases repeatedly used
- Quirky expressions
- Patterns of punctuation
- Use of quotations
- Foster used on-line databases, but his methods were otherwise not automated



Lincoln's Letter to Mrs. Bixby

- Mrs. Bixby was thought to have lost f ve sons in the Civil War
- But maybe Lincoln didn't write this letter!



Not So Recent Examples

- The works of Shakespeare
 - Some plays seem to have more than one author!
- From the Christian New Testament
 - Who wrote the Letter to the Hebrews? The letter itself doesn't say!

How can we tell?

- Given a document, what forms of evidence can we use?
 - Knowledge of people, events or demonstrably earlier documents help us date documents
 - Linguistic evidence, such as vocabulary
 - Statistical evidence, such as consistency with other documents known to be by that author

Vocabulary

•	In the Gospel of Mark,
	the Greek word euthos
	("immediately") is
	used much more than
	in the rest of the NT

• More often than random chance would expect! $\chi^2=172$, signif cant at p<0.001

other
words

Mark	rest	of
	NT	

40	4	2

11591 128640

One term or many?

- The frequency of a single term may be suff cient to suggest that document X was written by person Y, as in Mark's use of *euthos*
- But the use of many terms is likely to be more convincing

Function Words


- Function words appear in most if not all documents written in a given language, regardless of topic
- Also known as "stop words" in Information Retrieval (IR)
- Since usage is independent of topic, patterns are likely to indicate authorship as opposed to other characteristics

Function Words Tell Us...

- Inference and Disputed Authorship, Mosteller and Wallace, 1964
- Using the Federalist papers as example, demonstrated how frequencies of function words can shed light on authorship questions.

Example: The Federalist Papers

- 85 essays written by James Madison, Alexander Hamilton, and John Jay under the pseudonym "Publius"
- Authorship of 11 has been disputed



Hamilton appears on the \$10 bill



Hamilton appears on the \$10 bill





Madison appears on the \$5000 bill

Function Words in the Federalist Papers

- Hamilton uses the word "upon" much more often than Madison
- Hamilton uses "while" (in the sense of "at the same time as") but Madison uses the (chief y British) "whilst"
- The disputed papers never use "while", and use "upon" and "whilst" in the same proportion as Madison

Matrix Methods Emerge

- Frequencies of these function words that distinguish one author from another can be analyzed using statistical tests, chi-square for example
- Methods such as singular value decompostion (SVD) and principal components analysis (PCA) can f nd combinations of terms with such distinguishing power
- Basic data structure is the Term-Document Matrix

Term-Document Matrix

- Create a matrix A, such that entry $a_{i,j}$ is the number of times term i occurs in document j
 - Terms can be words or n-grams
 - N-grams are best for noisy and/or multi-lingual
- The TDM is usually sparse; term weighting makes it more so
- Using function words reduces the rank of the TDM

Kjell and Frieder on the FPs

- Kjell and Frieder chose a set of 10 n-grams that most distinguished the sets of documents with known authorship in a training set
- Two clusters emerged in that term-document matrix, indicating Madisonian authorship of the eleven disputed Federalist Papers
- They used the KL-transform to reduce 10 dimensions to 2

Kjell and Frieder's Findings

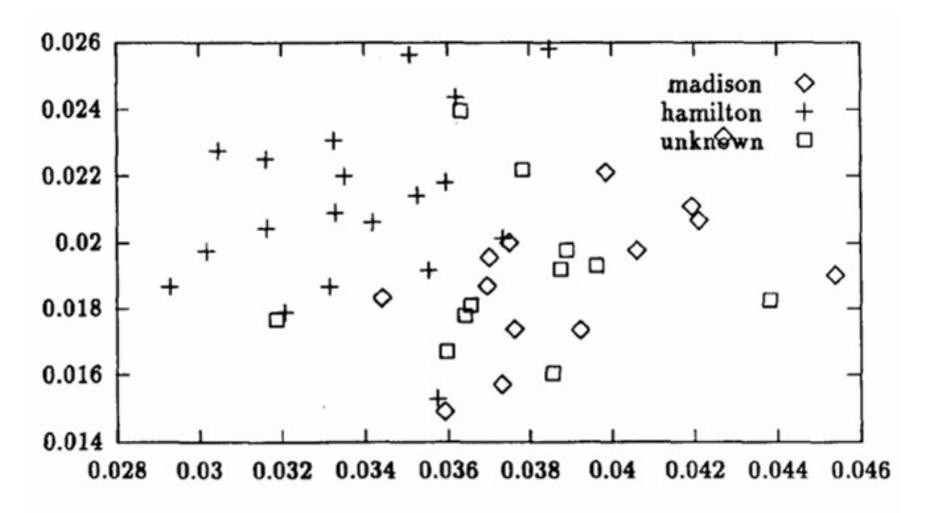



Figure 8: Plot of transformed feature vectors.

Observations on Kjell and Frieder

- The disputed documents are *mostly* in the Madison region, agreeing with other recent scholarship including Mosteller and Wallace
- Kjell and Frieder used a modest amount of data, i.e. the top ten most distinctive 2-grams
- Their analysis was computationally expensive at the time, but nowadays we have other options

15th book of Oz

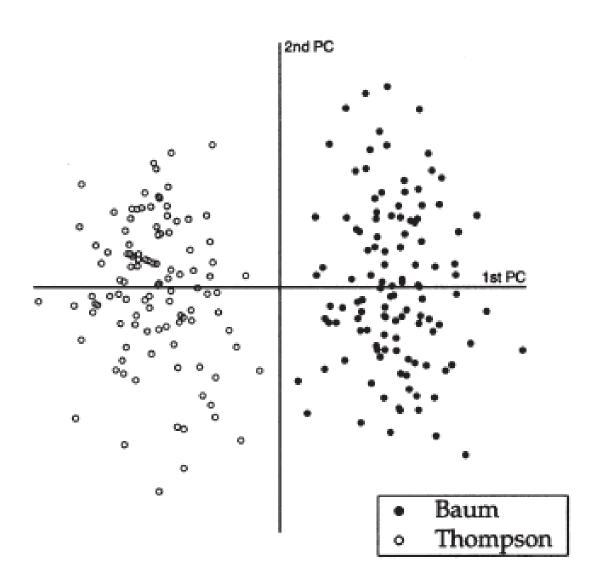
- L. Frank Baum created the Wizard of Oz books, and wrote the f rst 14
- Ruth Plumly
 Thompson wrote
 installments 16-31
- The authorship of the 15th book was unclear



Binongo's use of PCA

- José Binongo took the whole Oz corpus, and built a term-document matrix using 223 text segments (documents) and 50 function words as terms
- The resulting matrix was subjected to PCA
- Plotting the data on the space spanned by the f rst two principal components

Thompson wrote the 15th volume



Can we spot other characteristics (besides authorship)?

- Soboroff and Nicholas looked at language, genre, and authorship as well as topic
- The SVD identif es patterns in the term document matrix, but the patterns still need interpretation
- Differences in language or dialect really stand out
- Examples from the Hebrew Bible

Singular Value Decomposition

- The SVD is an alternative to Principal Components Analysis
 - Easier to calculate
 - Finds patterns of terms
- Basis for latent semantic analysis used in IR
- Patterns of terms become dimensions in a vector space

Properties of the SVD

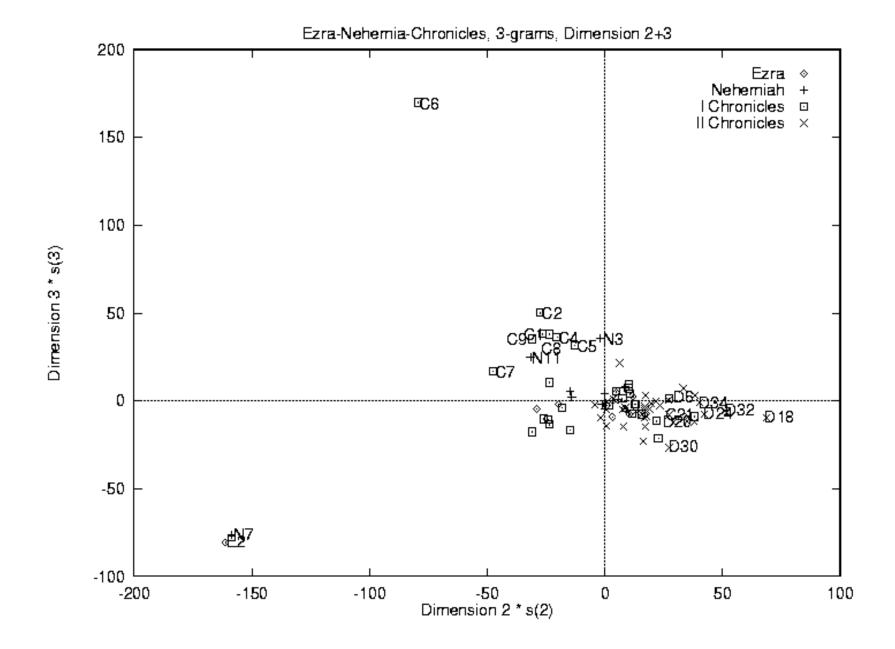
- SVD calculates matrices U, Σ , and V^T such that the term document matrix A = U Σ V^T
- The matrices U and V are *orthonormal*, i.e. the columns form a basis, and each column is length 1
- Complexity of full SVD is O(n³) for n non-zero entries in the matrix, so sparse is good

Interpreting U, Σ , and V^T

- The columns of U are sets (or patterns) of terms that occur (or not) together.
- The *singular values* are the main diagonal entries in Σ , and they give the relative importance of these patterns
- Entries in the rows of V^T are the coordinates of the documents in the space spanned by the columns of U

Ezra, Nehemiah, I and II Chronicles

- Attributed, by tradition, to Ezra
- We built a term-document matrix in which each chapter was a document, and Hebrew 3-grams were tabulated
- The SVD was calculated, and the f rst dimension (i.e. the X axis) was dominated by Hebrew function words
- So we projected the documents (chapters) onto the Y-Z plane

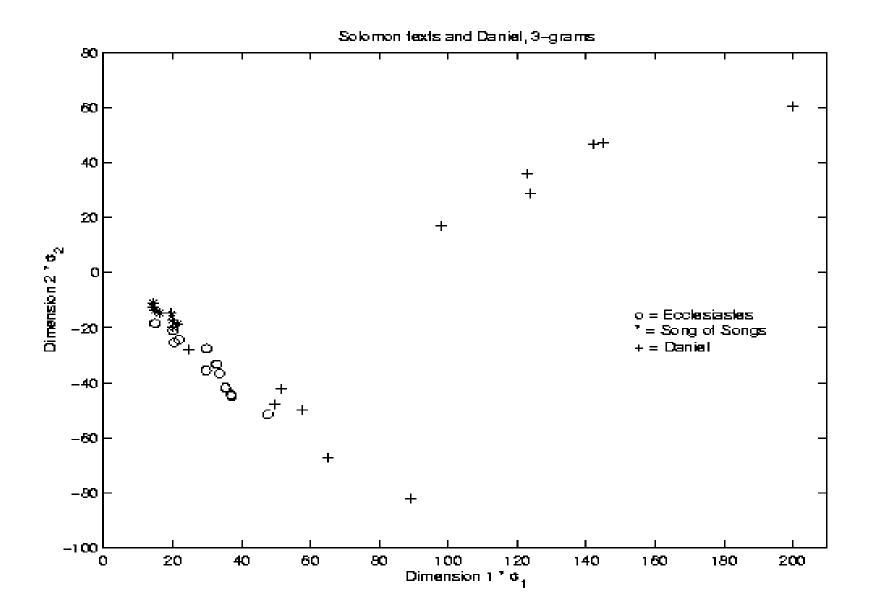


What does this graph say?

- Some chapters, such as Nehemiah 7 and Ezra 2, are different from the rest
 - Most of the text is narrative
 - Ezra 2 is a census, as is Nehemiah 7
- This plot is consistent with the (traditional) hypothesis that these books were written by the same person

Ecclesiastes, Song of Songs, and Daniel

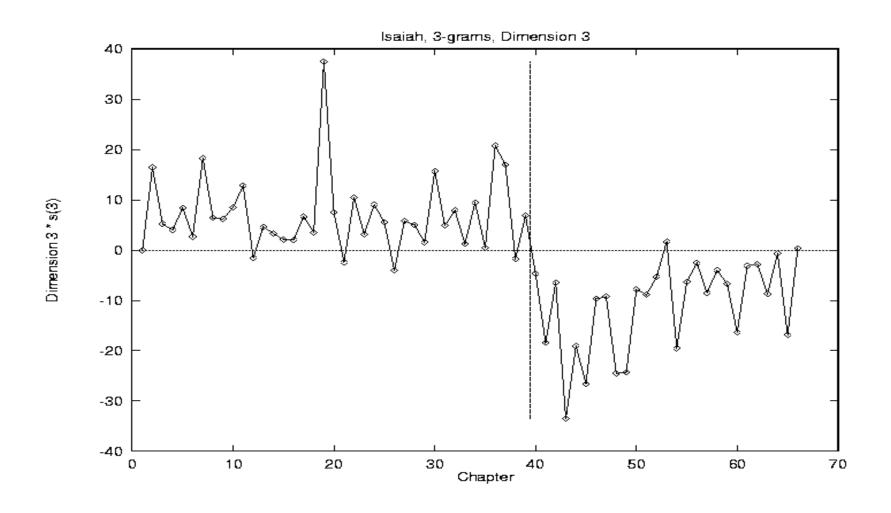
- Ecclesiastes and Song of Songs are traditionally attributed to Solomon, and are poetic in nature
- Daniel dates from much later, and is more narrative (and apocalyptic) in nature
- Modern visualization tools let us squeeze multiple dimensions into a single image



What does this graph say?

- Song of Songs and Ecclesiastes are clustered together, consistent with their poetic nature (and/or Solomonic authorship!)
- Chapters 2-7 of Daniel are in Aramaic!
- Choosing which dimension(s) to look at can be important!

Was there one Isaiah or more?



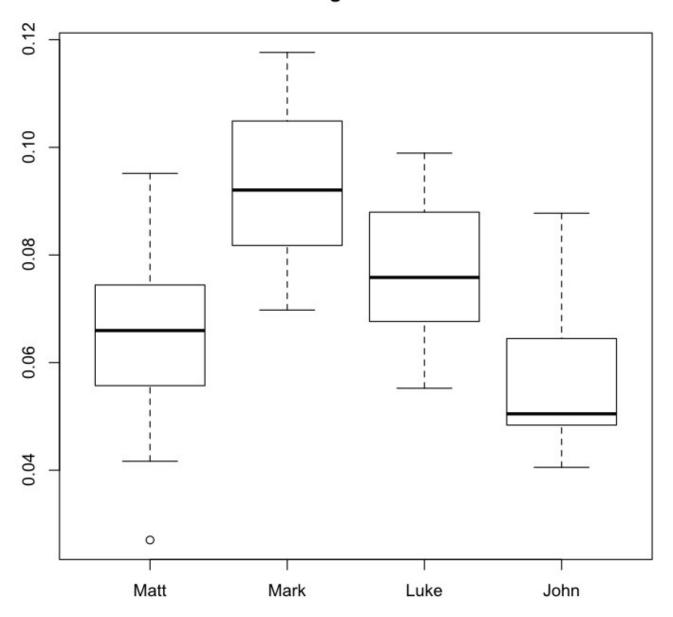
Dimensions of Isaiah

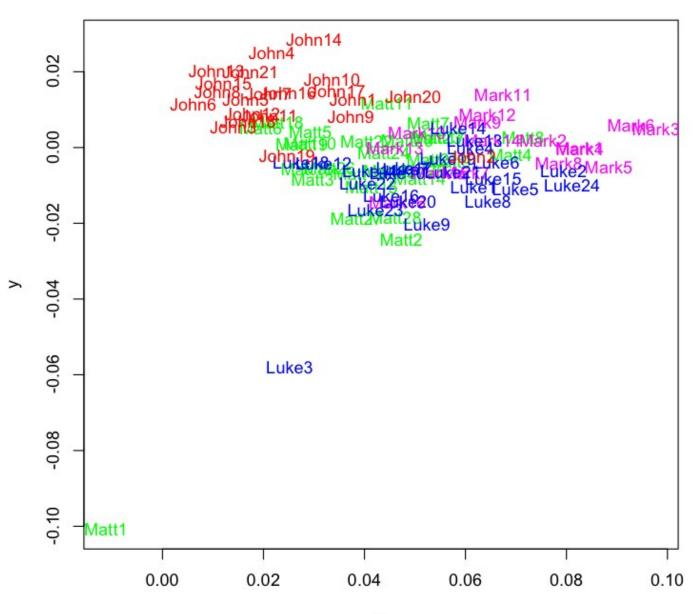
- In a monolingual corpus, the f rst dimension generated by the SVD will be dominated by function words
- The other dimensions can be inspected to see which terms are occurring together, or not, and in what proportion
- Some "new" pattern starts in Isaiah 40

Visualizing the New Testament

- The "synoptic problem" refers to the relationship between Matt, Mark, and Luke
- We can build a TDM of the most common words used in 1st Century CE Christian writing
- Kai ('and') is by far the most common term in the corpus, but its frequency of use varies significantly (anova F=23.3, p=0)

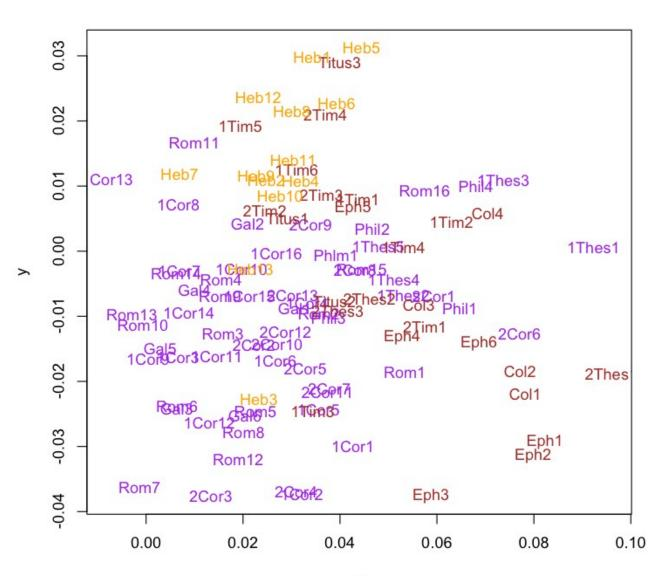
Usage of και





Paul, and Paul

- Several NT books are undoubtedly by Paul
 - Romans, 1&2 Cor, Gal, Phil, 1Thess, Phlm
- Some are attributed to Paul, but there's controversy
 - Eph, Col, 2 Thes, 1 Tim, 2Tim, Titus
- We don't know who wrote Hebrews, but Paul is one of several candidates



Limits of Existing Approaches

- Traditional methods of literary scholarship, based on history, language, or content, have limits
 - Patterns may defy easy description
 - Larger corpora are diff cult
- Statistical evidence needs to be interpreted in light of human understanding of language and history

Research Questions

- Some questions which apply to authorship study:
 - How can we represent features of an author's rhetorical style, as opposed to just vocabulary?
 - e.g. Markan "sandwich"
 - How can we represent what an author knows?
 - e.g. Judges' reference to the (then future) monarchy "In those days Israel had no king, and everybody did as they pleased."

More Research Issues

- How to deal with authorship in large corpora
 - Can we build a search engine that f nds documents with vocabulary or writing style similar to a given "query document"?
- How to represent more complicated features
 - Could a search engine f nd documents that mention f rst century CE people or events, but not second century?

Zoom back to the Present Day: Malware Analysis

- Can we use techniques like these to f gure out who wrote a malware specimen, such as CryptoLocker?
- People are looking at such questions, but so far no easy answers
- We can compare malware specimens, though, using compression. (How?)

Work in Progress

- Can we use compression-based similarity to compare malware specimens? Yes
- But isn't compression kind of slow? Yes
- Can we cluster small malware collections anyway? Yes
- Will we have more to say later this year?
 Yes



"I think I've made one of the first steps toward unroveling the mysteries of the Old Testament. . . . I'm starting to read it!"

Selected References

- Applied Bayesian and Classical Inference: The Case of The Federalist Papers,
 Frederick Mosteller and David L. Wallace,
 Springer-Verlag 1984
- http://www.foundingfathers.info/federalistpapers/
- Who Wrote the Bible?, Richard Friedman, HarperSanFrancisco, 1997
- Who Wrote the 15th Book of Oz? An Application of Multivariate Analysis to Authorship Attribution, Jose Nilo G. Binongo, Chance 16(2) Spring 2003

More References

- <u>Statistics for Corpus Linguistics</u>, Michael Oakes, Edinburgh, esp. Chapter 5, Literary Detective Work
- Analyzing Worms and Network Traffic Using Compression, Stephanie Wehner, J. Comp. Security, 15(3), 2007, 303-320.

Still More References

- An article on the authenticity of Lincoln's letter to Mrs. Bixby appeared in the January 2006 issue of American Heritage
- Charles M. Schulz, The Complete Peanuts, 1950-1952, Fantagraphics Books, 2004, p.
 329

Additional Slides

The Matrix Approach

- Select subset of document terms to be considered (all words, n-grams, function words, or whatever)
- Build a term-document matrix
- Transform as needed to make any patterns visible
- Figure out what the patterns mean!

Dyadic Decomposition

- We can choose how much of the SVD to do
- For some $k \ge 1$, we can calculate the rank k matrix $A_k \sim U_k \Sigma_k V_k^T$, where we compute only the f rst "k" of the singular values.
- The matrix A_k is the best (rank k) approximation to the original t-d matrix A.
- Choosing k=2 makes sense for a plot

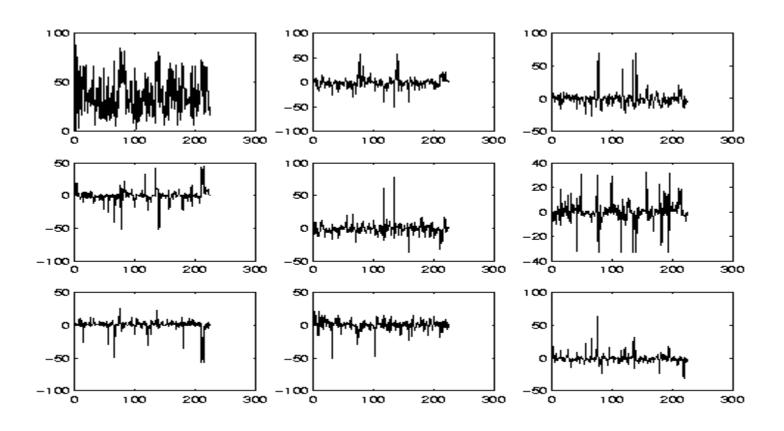
Interpreting U

- Each column $U_1, U_2, ..., U_k$ of U represents a pattern of terms that tend to occur together
- Terms common to all documents collect into U₁
- A frequency plot can show these patterns of terms occurrence
- In an AP News corpus, of almost 100,000 terms, a relatively small number really stand out, thereby helping to characterize these term patterns

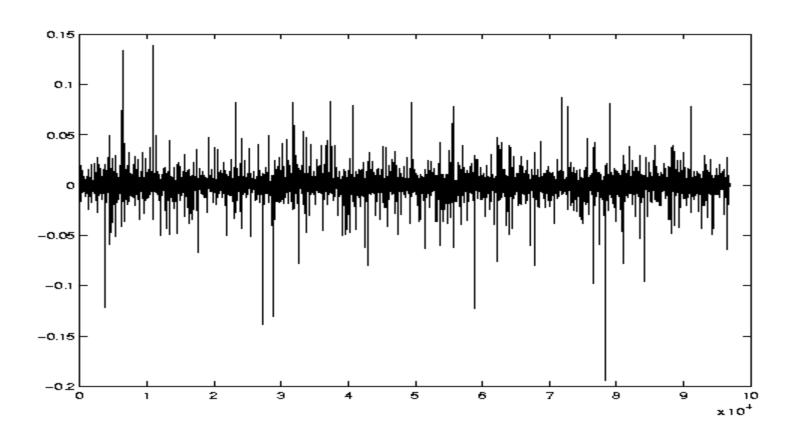
Interpreting V^T

- The columns of U form a basis, and the entries in row i of V^T are the coordinates of document i in the space spanned by the columns of U
- Documents that have large values in a certain dimension have many instances of the corresponding terms

Example: Coordinates of documents in various dimensions



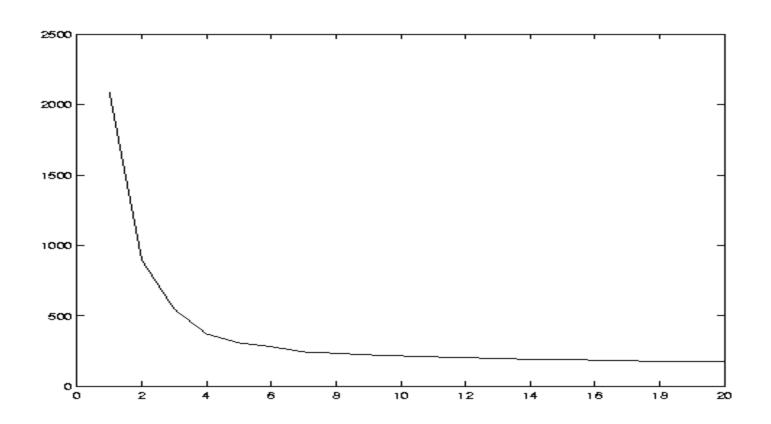
Example frequency distribution

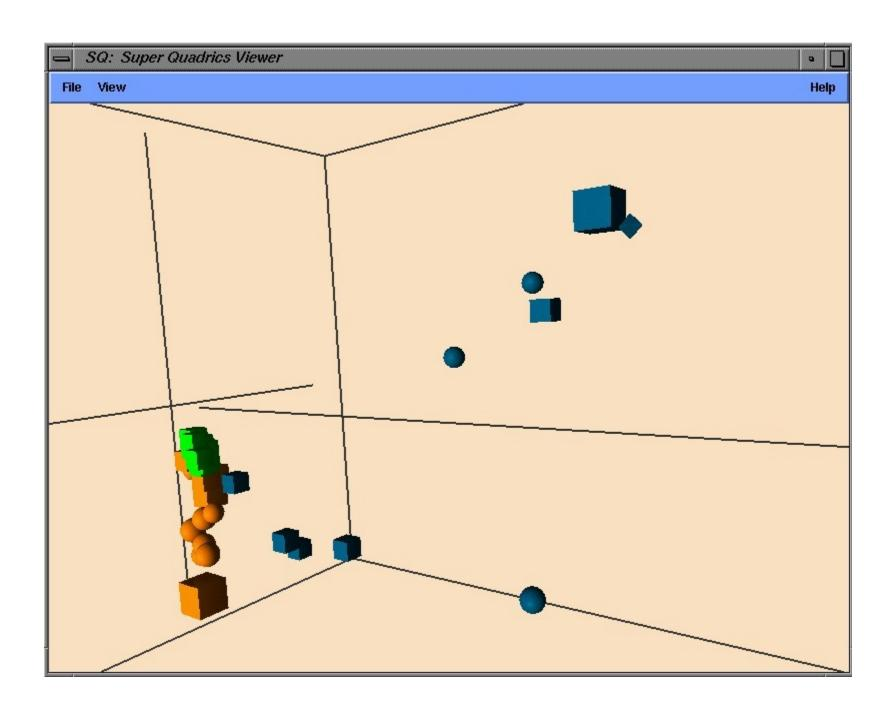


The Entries in Σ

- The singular values are the squares of the eigenvalues of the matrix AA^T
- A plot of the singular values is revealing
 - a steep left/downward slope indicates a homogeneous corpus
 - a "jagged" left side indicates a heterogeneous (multi-lingual?) corpus

Example plot of singular values





Authorship as Text Classif cation

- TC relies on features, such as where and how often a term appears
- Probabilistic (e.g. Naïve Bayes) or Information Theoretic (e.g. Maximum Entropy) models are used
- Usually assumes a reliable training corpus